

Solutions

Shop

FlightPlan

MarketPlace



Sign-In

JOIN FREE

Blog > VFR > Dutch VFR Filing Update - Now with ACKs

DUTCH VFR FILING UPDATE -NOW WITH ACKS

RocketRoute is one of the few flight plan service providers that files directly with LVNL electronically. Read about our latest update with LVNL and the new procedures for members.

FLIGHTPLAN UPDATES July 30th, 2014



Solutions

Shop

FlightPlan

MarketPlace

More

Sign-In

JOIN FREE



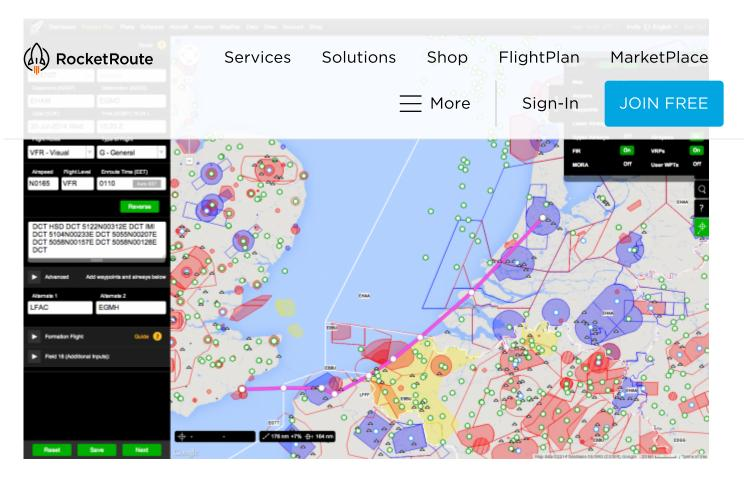
RocketRoute has been working closely with the Dutch authorities LVNL to adopt their new requirements for filing VFR plans electronically.

The benefits for members are that you now receive an official Acknowledgement upon filing (the same way as IFR plans are Acknowledged by Eurocontrol). This improves safety and reduces the risk of a Tower not finding a rogue plan on start-up.

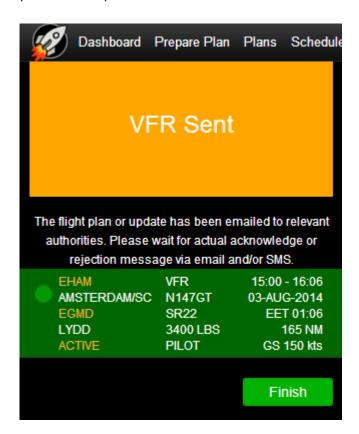
RocketRoute prides itself on working closely with AROs and ensuring our systems are fully compliant with their needs.

New Procedure

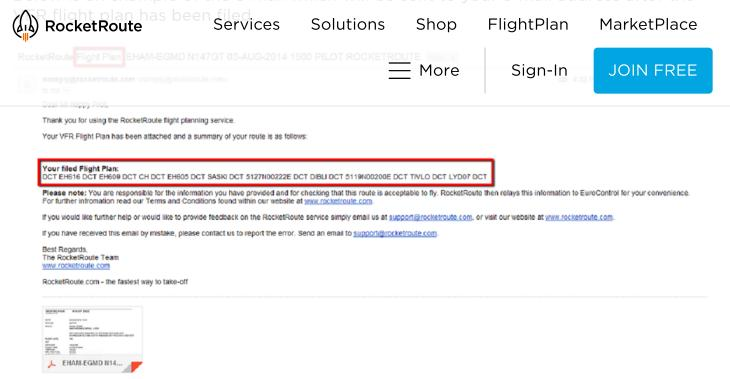
Prepare a Flight Plan as usual in RocketRoute.



RocketRoute users will receive an acknowledgement messages for a filed VFR flight from the LVNL (LVNL stands for Luchtvaartverkeersleiding Nederland/Air Traffic Control Netherlands) made within the Netherlands. Also, the Ack will be sent to the pilot's telephone number and e-mail box.



Below is an example of the e-mail which will be sent to your e-mail address after the



Additionally, there are five airports (EHGG, EHAM, EHBK, EHRD and EHLE) which support arrival/departure acknowledgement. RocketRoute will send the arrival/departure messages received from these airports to the telephone numbers specified in your account. So that your family/friends could be notified about your safe take off/landing.

Add more telephone numbers

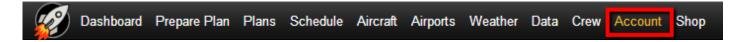
To add more telephone numbers and e-mail addresses for the arrival/departure notifications, go to the 'Account' tab, press Alerts and tick the required options of the SMS Preferences.

Then go to the Arrival Notifications section and tick the necessary option there. If you chose the first option ("Send arrival message"), the arrival message will be sent after your aircraft has landed. If you choose the second option ("Send 15 minute warning"), the message will be sent 15 before the arrival time.

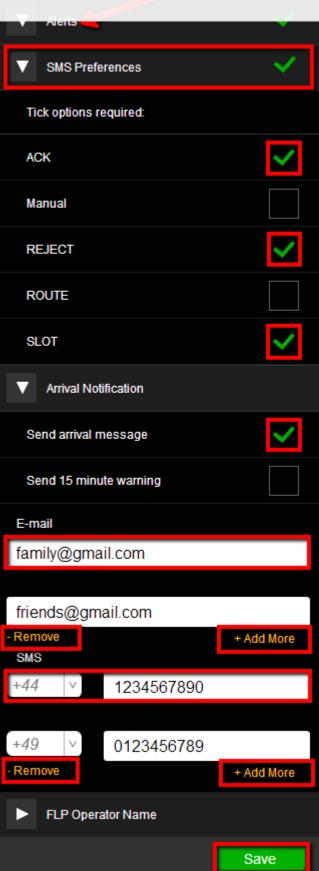
You can add and remove e-mail addresses and telephone numbers by pressing 'Add more' and 'Remove' buttons respectfully.

After all ticks were put, numbers and addresses entered, press the Save button.

Now you family and friends will be notified about your safe flight and landing.









Solutions

Shop

FlightPlan

MarketPlace



Sign-In

JOIN FREE

Tags: VFR

SHARE THIS ARTICLE









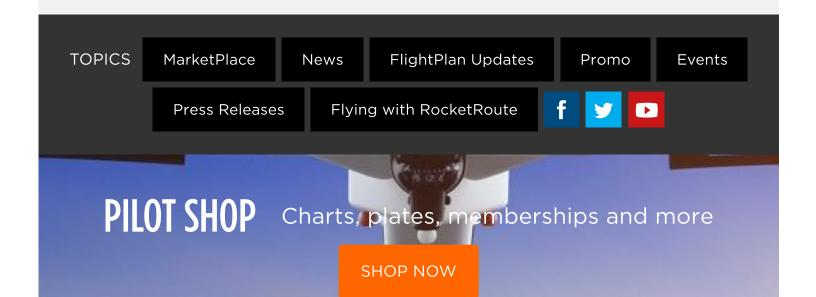


RELATED ARTICLES





ROCKETROUTE July 4th, 2017 Trip to the northernmost point of Europe





Solutions

Shop

FlightPlan

MarketPlace

⊟ More

Sign-In

JOIN FREE

SUPPORT



Our dedicated Operations Team are available 24 x 7 to help you with technical and trip support.

Help Desk Contact Us
Trip Support

KEEP UPDATED



Get the latest flight planning news, service updates and special offers from the RocketRoute shop.

RocketRoute Blog
YouTube Channel Newsletter

FLIGHT PLANNING Flight Planning Software IFR Flight Planning VFR Flight Planning Online Flight Planning Icing Charts

APPROACH PLATES METAR TAF Report NOTAM Report Weather Services Windsaloft Chart AeroPlates

AIRPORTS Europe North America South America Asia Africa Oceania Antarctica

© 2021 RocketRoute Ltd. All rights reserved.

Terms & Conditions

Privacy & Cookies

EULA Page Sitemap